

Service Bulletin

AMERICAN HONDA MOTOR CO., INC.

EMISSIONS RECALL

2000 GL1500A/SE Defective 3-Way "T" Fitting To The Air Injection Control Valve (AICV)

This notice is sent to you in accordance with the requirements of the Environmental Protection Agency and the California Air Resources Board. Honda Motor Co., Ltd. has determined that a defect which relates to emissions regulations exists in certain 2000 GL1500A/SE motorcycles. In some motorcycles, the 3-way "T" fitting to the AICV is defective, not allowing air to be injected into the exhaust system. If the fitting is defective, the motorcycle will emit excessive exhaust emissions into the atmosphere and no longer meet state and federal regulations.

Replacement of the 3-way "T" fitting as described in this bulletin will ensure that the emission control systems continue to perform as designed.

AFFECTED MOTORCYCLES

Only a small number of 2000 GL1500A/SE motorcycles are affected. Refer to the VIN list on page 5 of this bulletin and compare each of your 2000 GL1500A/SEs with this list of affected units. If you have sold a 2000 GL1500A/SE or you have units in your inventory, a campaign responsibility report is included with this bulletin.

CUSTOMER NOTIFICATION

American Honda will mail letters to all identifiable owners of affected 2000 GL1500A/SEs informing them of the recall. Owners will be instructed to call their Honda dealer and arrange an appointment.

For your reference, the customer letter is reproduced on page 3.

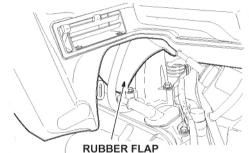
DEALER INVENTORY

DO NOT SELL any affected 2000 GL1500A/SE in your inventory until the recall has been completed. All units in your inventory that are on the attached VIN list must have the 3-way "T" fitting replaced before release to the customer. If you have a unit in your inventory that needs the recall performed, call Customer Support at (310) 532-9811 for assistance.

REPAIR PROCEDURE

Refer to the 2000 GL1500A/SE Service Manual.

1. Remove the left engine cover for access to the 3-way "T" fitting. Locate the rubber flap covering the intake manifold as shown; fold it out of the way.



Fold flap up and out of the way.
Look up between intake manifold for "T" fitting location.

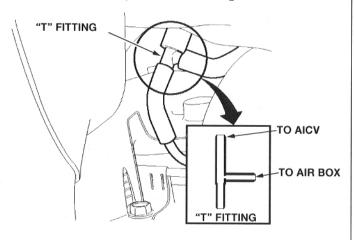
The "T" fitting is located behind the rubber flap. Look up between the intake manifold.

1 of 5 MTB 8824 (0003)

© 2000 American Honda Motor Co., Inc. - All Rights Reserved

CUSTOMER INFORMATION: The information in this bulletin is intended for use *only* by skilled technicians who have the proper tools, equipment, and training to correctly and safely maintain your Honda. These procedures should not be attempted by "do-it-yourselfers," and you should not assume this bulletin applies to your Honda, or that your Honda has the condition described. To determine whether this information applies, contact an authorized Honda dealer.

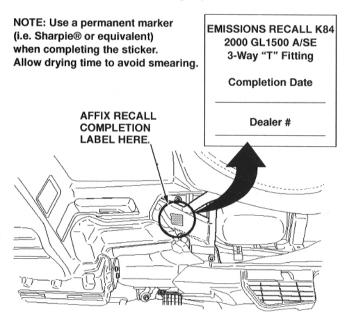
2. Remove and replace the "T" fitting.



Be sure the hoses are connected as shown.

IDENTIFICATION

Included with this bulletin are several *Recall Completion Labels*. If you need more labels, contact Customer Support at **(310) 532-9811**. Complete the information on the label and affix it on the side of the frame under the left side cover as shown. This will identify GL1500A/SEs that have had the 3-way "T" fitting replaced.



PARTS INFORMATION

DO NOT ORDER PARTS. There will only be a small number of GL1500A/SEs that will need this recall performed. If you have a customer who needs the recall performed, please call Customer Support at **(310)** 532-9811. Be prepared with the customer's name, VIN, and appointment date.

New 3-way "T" fittings will be sent to you at no charge in advance of your customer's repair appointment. The "T" fitting and completion label are the only parts needed for this recall.

WARRANTY INFORMATION

This emissions recall will be in effect until all affected units have been repaired according to this bulletin, regardless of the date of purchase. The 3-way "T" fitting will be sent to you at no charge.

Submit one claim per VIN with the following information:


Template # **K84A** Includes 0.5 hrs. for the 3-way "T" fitting replacement.

CALIFORNIA DEALERS ONLY

The California Air Resources Board (CARB) requires vehicle emission recalls to be completed prior to California registration renewal. Uncorrected emission recalls will result in the inability of affected owners to renew their California vehicle registration.

After installing the new 3-way "T" fitting and affixing the Recall Completion Label, all California dealers must issue a completed *Proof of Correction Certificate* to the vehicle owner.

California dealers will receive the certificate(s) with the parts shipment. If you need more certificates, call Customer Support at (310) 532-9811.



Fill in the appropriate information on the certificate and **give it to the customer.** The certificate may be requested by the California Department of Motor Vehicles at the time of vehicle registration renewal.

TEXT OF CUSTOMER LETTER

April, 2000

EMISSIONS RECALL NOTICE: 2000 GL1500A/SE

Defective 3-Way "T" Fitting to the Air Injection Control Valve (AICV)

Dear 2000 GL1500A/SE Owner:

This notice is sent to you in accordance with the requirements of the Environmental Protection Agency and the California Air Resources Board.

What is the reason for this notice?

Honda Motor Company, Ltd., the manufacturer, has determined that a defect which relates to emissions regulations exists in certain 2000 GL1500A/SE motorcycles. Our records indicate that you own one of these motorcycles.

What is the problem?

In a small number of GL1500A/SEs, the 3-way "T" fitting to the Air Injection Control Valve (AICV) is defective, not allowing air to be injected into the exhaust system. If the fitting is defective, the motorcycle will emit excessive exhaust emissions into the atmosphere and no longer meet state and federal regulations. Your motorcycle may fail a state or local emissions inspection if you do not have this recall repair done. Although only a small percentage of 2000 GL1500A/SEs will need the 3-way "T" fitting replaced, it is very important that your motorcycle meet the mandated emissions regulations.

What should you do?

Please call your authorized Honda motorcycle dealer and arrange a repair appointment. When you call, we will need your VIN, which is printed at the top of this letter. A new 3-way "T" fitting is now available and will be installed in your GL1500 at no charge to you for parts and labor. The repair will take less than an hour to perform, but please plan to leave your motorcycle at the dealership for half a day to allow the dealer flexibility in scheduling.

California Owners Only:

Your dealer will give you a **Proof of Correction Certificate** after the new 3-way "T" fitting has been installed. Please make sure the dealer completes and gives you the certificate. It is important for you to know that this certificate should be returned to the Department of Motor Vehicles (DMV) **only** if requested by the DMV. Otherwise, keep this certificate with your records.

TEXT OF CUSTOMER LETTER (CON'T)

Who to contact if you experience problems.

If you are not satisfied with the service you receive from your Honda motorcycle dealer, you may write to:

American Honda Motor Co., Inc. Motorcycle Customer Service Mail Stop 100-4W-5C 1919 Torrance Blvd. Torrance, CA 90501-2746

If you believe that American Honda or the dealer has failed, or is unable, to remedy the defect in your motorcycle, without charge, within a reasonable period of time (60 days from the date you first contact the dealer for a repair appointment), you may submit a complaint to:

Manager, Vehicle Program and Compliance Division Environmental Protection Agency 401 M Street, S.W. Washington, D.C. 20460

California residents should contact:

California Air Resources Board P.O. Box 8001 El Monte, CA 91734-8001

What to do if you feel this notice is in error.

This notice was mailed to you according to the most current information we have available. If you no longer own this motorcycle, or some information in this notice is incorrect, please fill out and return the postage-paid *Information Change Card* that we have included. This will help us update our records.

If you have questions.

If you have any additional questions about this notice, please call Motorcycle Customer Support at (310) 532-9811.

We apologize for any inconvenience this may cause you.

Thank you for your GL1500 purchase and for understanding the need to meet emissions requirements.

Sincerely,

AMERICAN HONDA MOTOR CO., INC. Motorcycle Division

2000 GL1500A - CA						
Affected Serial Numbers listed below. Include complete VIN (plus check digit *) on any warranty claim. 1HFSC221*YA						
200010	200085	200090	200098	200102	200104	

2000 GL1500A - 49 state						
Affected Serial Numbers listed below. Include complete VIN (plus check digit *) on any warranty claim. 1HFSC220*YA						
200548	200559	200593	200608	200638		
200555	200592	200603	200630	200647		

2000 GL1500SE - CA						
Affected Serial Numbers listed below. Include complete VIN (plus check digit *) on any warranty claim. 1HFSC224*YA						
200200	200224	200225	200232	200239		

2000 GL1500SE - 49 state Affected Serial Numbers listed below. Include complete VIN (plus check digit *) on any warranty claim. 1HFSC223*YA						
202301	202370	202426	202749	202876	202923	203036
202332	202391	202444	202827	202891	202924	203045
202338	202398	202461	202834	202894	202927	203047
202341	202399	202464	202836	202895	202932	203057
202342	202407	202522	202839	202896	202997	203060
202344	202413	202530	202840	202907	203002	203124
202346	202415	202534	202845	202909	203006	
202349	202422	202547	202870	202918	203012	
202368	202424	202687	202872	202921	203030	